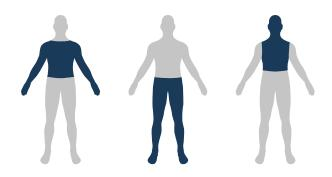
# INVESTOR PRESENTATION | NASDAQ: TCMD





#### **Forward-Looking Statements Disclosure**

This presentation contains forward-looking statements. Forward-looking statements are generally identifiable by the use of words like "may," "will," "should," "could," "expect," "anticipate," "estimate," "believe," "intend," "continue," "confident," "outlook," "guidance," "project," "goals," "look forward," "poised," "designed," "plan," "return," "focused," "prospects," or "remain" or the negative of these words or other variations on these words or comparable terminology. All statements other than statements of historical or current fact are, or may be deemed to be, forward-looking statements. The reader is cautioned not to put undue reliance on these forward-looking statements, as these statements are based upon the current beliefs and expectations of management and are subject to numerous risks and uncertainties outside of the Company's control that can cause actual outcomes and results to differ materially. These risks and uncertainties include, but are not limited to: the impacts of the COVID-19 pandemic on the Company's business, financial condition and results of operations; the course of the COVID-19 pandemic and its impact on general economic, business and market conditions; the Company's inability to execute on its plans to respond to the COVID-19 pandemic; the adequacy of the Company's liquidity to pursue its business objectives; the Company's ability to obtain reimbursement from third party payers for its products; loss or retirement of key executives; the Company's Chief Executive Officer transition, including disruptions and uncertainties related thereto, the potential impact on the Company's business and future strategic direction resulting from the transition to a new Chief Executive Officer and the Company's ability to retain other key members of senior management; adverse economic conditions or intense competition; loss of a key supplier; entry of new competitors and products; adverse federal, state and local government regulation; technological obsolescence of the Company's products; technical problems with the Company's research and products; the Company's ability to expand its business through strategic acquisitions; the Company's ability to integrate acquisitions and related businesses; price increases for supplies and components; the effects of current and future U.S. and foreign trade policy and tariff actions; or the inability to carry out research, development and commercialization plans. In addition, other factors that could cause actual results to differ materially are discussed in the Company's filings with the SEC. Investors and security holders are urged to read these documents free of charge on the SEC's web site at http://www.sec.gov. The Company undertakes no obligation to publicly update or revise its forward-looking statements as a result of new information, future events or otherwise.

#### **Use of Non-GAAP Financial Measures**

This presentation includes the non-GAAP financial measures of Adjusted EBITDA and Adjusted EBITDA margin, which differ from financial measures calculated in accordance with U.S. generally accepted accounting principles ("GAAP"). These non-GAAP financial measures are presented because we believe they are useful indicators of our operating performance. Management uses these measures principally as measures of our operating performance and for planning purposes, including the preparation of our annual operating budget and financial projections. We believe these non-GAAP financial measures are useful to investors as supplemental information because they are frequently used by analysts, investors and other interested parties to evaluate companies in our industry. We believe these non-GAAP financial measures are useful as measures of comparative operating performance from period to period. In addition, Adjusted EBITDA is used as a performance metric in our compensation program. Set forth in the Appendix to this presentation, we have provided reconciliations of these non-GAAP financial measures to the most directly comparable GAAP financial measures. Investors and other readers are encouraged to review the related GAAP financial measures and the reconciliations of the non-GAAP measures to their most directly comparable U.S. GAAP measures set forth in the Appendix, and investors and other readers should consider non-GAAP measures only as supplements to, and not as substitutes for or as superior measures to, the measures of financial performance prepared in accordance with GAAP.

### **Tactile Medical at a Glance**

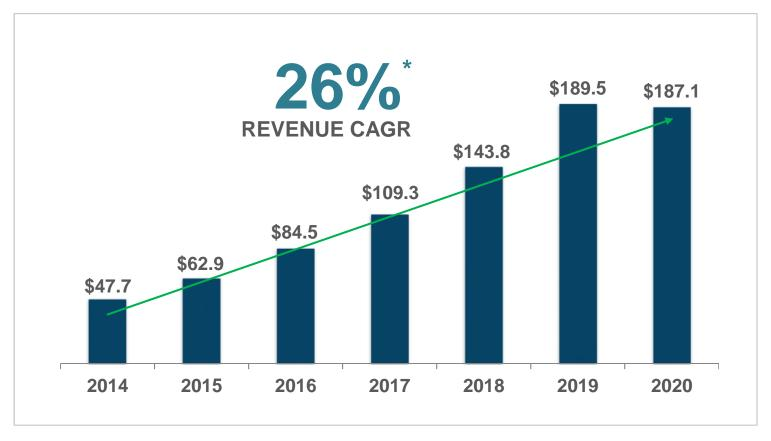
- Tactile Medical provides home therapy solutions to improve the health and quality of life for patients with chronic conditions
- Our comprehensive model includes product specialists, trainers, reimbursement experts, patient advocates and clinical staff, all enabling
  us to guide the entire customer experience

\$187.1M

71% 2020 GROSS MARGIN

\$5B+

ANNUAL ADDRESSABLE U.S. MARKET OPPORTUNITY



(In \$ millions)

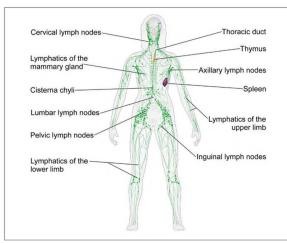
Trailing 6 yr. CAGR from FY'14 to FY'20
\* Includes COVID-19 impacted FY'20

### Lymphedema: Underrecognized, Underdiagnosed and Undertreated

- The lymphatic system enables the transport of fluids containing infection-fighting white blood cells that rids the body of toxins and waste throughout the body
- Lymphedema is a chronic, progressive disease, marked by extreme swelling
- Results in damage to the lymphatic system brought on by chronic venous insufficiency, cancer treatment, obesity, trauma, surgery, and infection
- Severely debilitating, physically and psychologically, for patients and their families
- There is no known cure









### **Current Standard of Care**

- Standard of care is therapist-delivered, daily in-clinic manual lymphatic drainage and static compression therapies
- Accessing skilled therapist care can be difficult; there are no mandatory training standards for lymphedema therapists
- Reimbursement is often capped by payers, leaving those suffering from lymphedema with no sustainable long-term solution









**UNTREATED** 

COMPRESSION

**EXERCISE** 

**IN-CLINIC THERAPY** 

## The Solution: Tactile Medical's Flexitouch Plus System


- Automates at-home self-administered manual lymphatic drainage massage
- Provides patients with a long-term at-home treatment that's clinically proven to improve patient outcomes and reduce healthcare costs







## **Growing Opportunity: The Tip of the Iceberg**



<sup>1.</sup> Data on file at Tactile Medical

<sup>2.</sup> Includes data on breast, head and neck-related and other cancers, phlebolymphedema, primary lymphedema and lymphedema/lipedema

<sup>3.</sup> Dean S, Valenti E, Hock K, Leffler J, Compston A, Abraham W, The clinical characteristics of lower extremity lymphedema in 440 patients. Jour of Vasc Surg: Venous & Lymph Disorders. ePublished Feb 2020

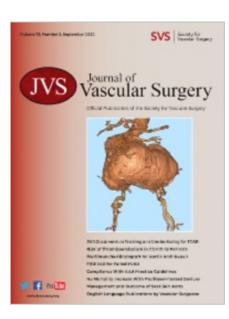
# **Growing Body of Clinical Evidence**

20
CLINICAL
STUDIES


28
PEER REVIEWED
ARTICLES

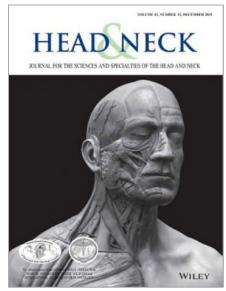
>275M
COVERED LIVES
IN-NETWORK


+85%
REIMBURSEMENT
APPROVAL RATE
(SINCE 2007)





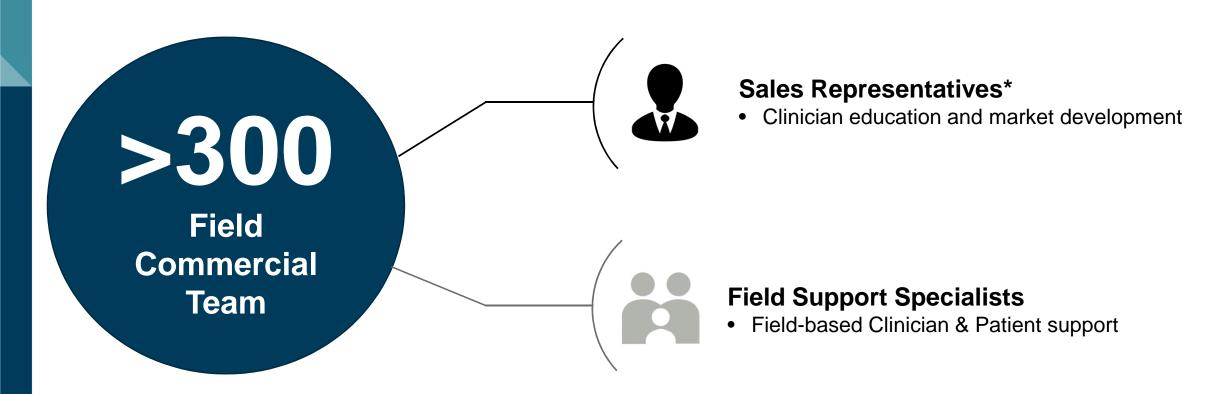




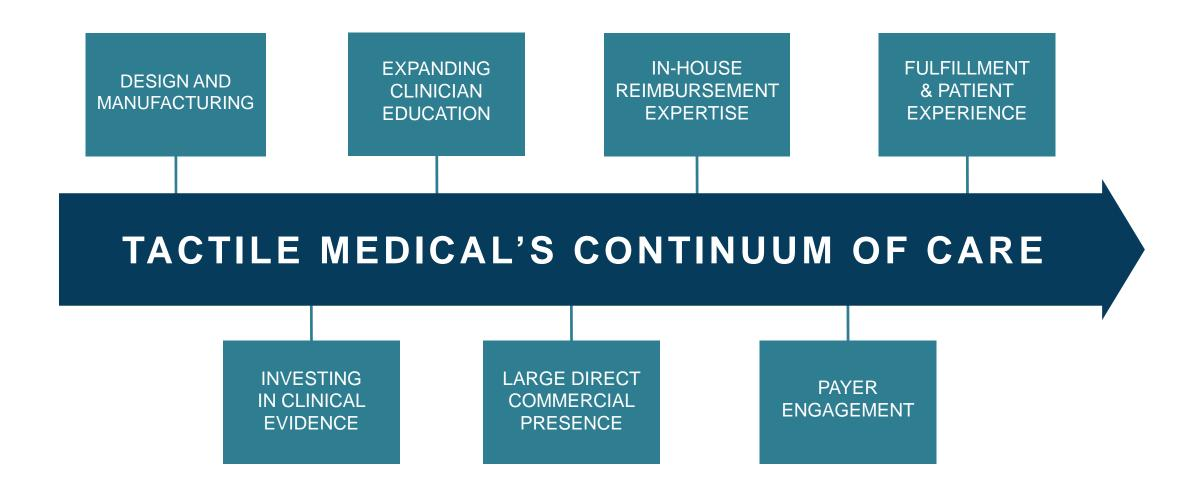


## Salesforce Scale and Expansion

Largest salesforce in our segment with expanding efficiency



### **End-to-End Business Model Creates Unique Competitive Advantage**



# **Tactile Medical Growth Strategy**



#### **Further Penetrate Market**

Expand Salesforce | Target New Call Points

#### **Expand Market Access**

Support with Evidence & Outcomes

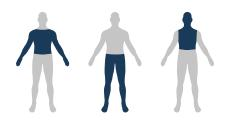
#### **Build Awareness**

Professional Education | Support Treatment Guidelines

#### **Enhanced Solutions**

Invest in Product Development

# **Compelling Investment Highlights**



- Large, growing and underpenetrated market opportunity
- Well documented, clinically proven products to improve outcomes and reduce costs
- Large, direct distribution and reimbursement network
- Broad payer adoption
- Strong top-line growth profile and attractive gross margins
- Profitable, high-growth and well-capitalized business

### **APPENDIX**

### Q2'21 and YTD Financial Results and FY21 Financial Outlook

(In thousands)	THREE MONTHS ENDE	SIX MONTHS ENDED JUNE 30		
(III tilousulus)	2021	2020	2021	2020
Revenues	\$51,060	\$35,120	\$93,832	78,795
Gross Profit	36,205	24,912	66,435	55,985
Gross Margin	71%	71%	71%	71%
<b>Total Operating Expenses</b>	36,281	32,875	70,595	68,399
Operating (Loss) Income	(76)	(7,963)	(4,160)	(12,414)
Operating Margin	(0)%	(23)%	(4)%	(16)%
Net Income (Loss)	\$1,305	(\$13,850)	(\$961)	(\$15,157)
Adjusted EBITDA	\$4,137	(\$746)	\$4,131	(\$1,216)
Adjusted EBITDA Margin	8.1%	(2.1)%	4.4%	(1.5)%

- Full-Year 2021 Financial Outlook:
  - \$216.3 million (+16%) to \$224.5 million (+20%), compared to \$187.1 million in 2020

### Reconciliation of GAAP Net Income to Non-GAAP Adjusted EBITDA

	Adjusted EBITDA  Three Months Ended June 30,				Adjusted EBITDA Margin Three Months Ended June 30,	
(In thousands)	2021		2020		2021	2020
Net Income	\$	1,305	\$	(13,850)	2.6%	(39.4)%
Interest expense (income), net		11		(25)	0.0%	(0.1)%
Income tax benefit		(1,405)		5,923	(2.8)%	16.9%
Depreciation and amortization		635		720	1.2%	2.1%
Stock-based compensation		2,658		2,396	5.2%	6.8%
Impairment charges and inventory write-offs		-		4,025	0.0%	11.5%
Litigation defense costs		853		-	1.7%	0.0%
Executive transition costs		80		65	0.2%	0.2%
Adjusted EBITDA	\$	4,137	\$	(746)	8.1%	(2.1)%

## The Mark of a Leader: Tactile's Competitive Advantages

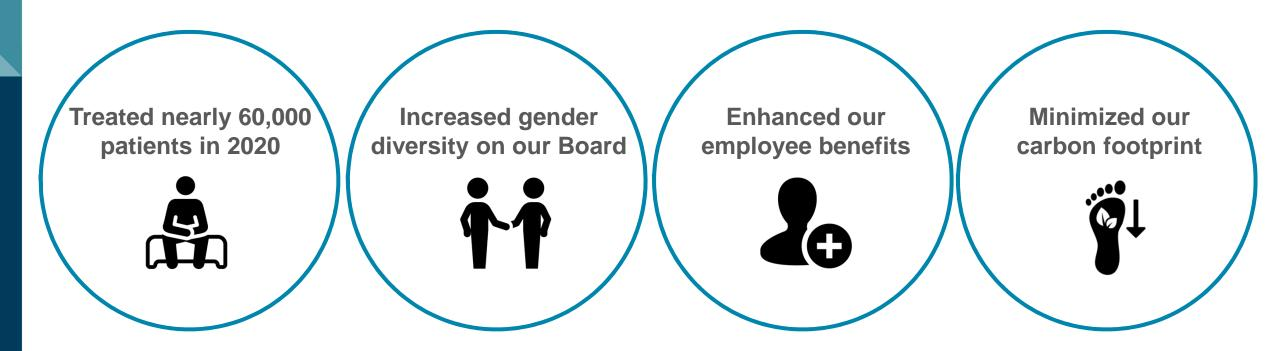
The market for advanced pneumatic compression devices is primarily comprised of smaller, privately-owned manufacturers

None match Tactile's direct sales and distribution network, our reimbursement expertise, and our growing body of clinical evidence and proven outcomes

	Tactile MEDICAL®	BIO COMPRESSION SYSTEMIS INV:	AIROS MEDICAL	lympha Press	ano
DIRECT SALES CHANNEL	YES	NO	NO	NO	NO
PROVEN CLINICAL BENEFITS	YES	NO	NO	NO	NO
REIMBURSEMENT EXPERTISE	YES	NO	NO	NO	NO

# **Corporate Responsibility & Sustainability**

Commitment to creating a culture where our team members can grow and thrive



Formalizing Our ESG Journey in 2021

## **Our Commitment to Diversity and Inclusion**

#### **Committed to Diversity and Inclusion at Every Level in our Company**

- 1 Executive awareness training focused on Diversity and Inclusion (expanded company-wide in 2021)
- 2 New applicant tracking software to support improved, streamlined and responsive hiring process
- 3 Conducted an internal survey which will be used to address areas of improvement and awareness

### **Inclusion**

- 60% of new hires are women
- 52% women in senior management positions

### **Diversity**

- 20% Black, Indigenous and people of color (BIPOC)
- 8% in management



# **ESG** is a Critical Component of our Culture

Combination of products and services to ensure patients receive the athome treatment necessary to better manage their chronic conditions

- Improve the quality of life for patients
- Increase clinical efficacy
- Reduce overall healthcare costs



#### **Environment**

- Strengthen Environmental Sustainability
- Ethical Sourcing
- Strong Commitment to Safety and Quality



#### Governance

- Seasoned Board comprised of **Independent Leaders**
- Alignment with Shareholder interests



- Human Capital Management
- Diversity, Equity & Inclusion
- Volunteerism & Philanthropy
- Strong relationships with patient advocacy groups























